



Entrance Hall

Living Room/Kitchen

13'5 x 21'6 (4.09m x 6.55m)

Bedroom

12'4 x 10'3 (3.76m x 3.12m)

Bedroom

12'4 x 7'1 (3.76m x 2.16m)

Family Bathroom

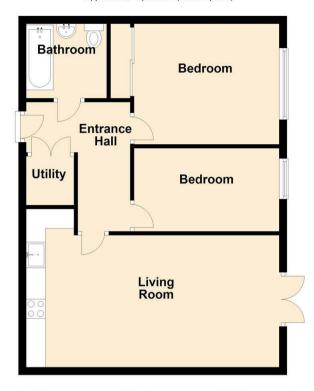
6'10 x 6'4 (2.08m x 1.93m)







Ground Floor
Approx. 58.1 sq. metres (625.5 sq. feet)



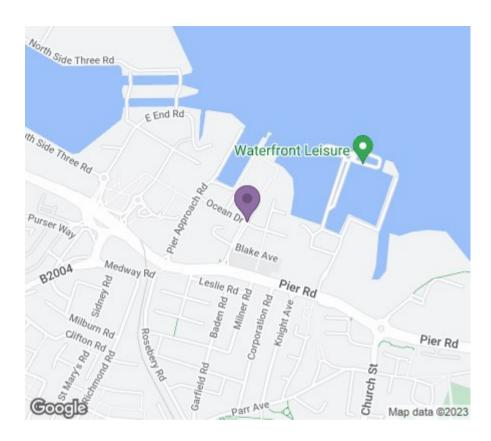
Total area: approx. 58.1 sq. metres (625.5 sq. feet)
















18 - 20 High Street Gillingham Kent ME7 1BB

01634 570057

www.crrealestate.co.uk twitter.com/CRRealEstateUK facebook.com/CRRealEstateUK

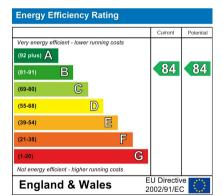


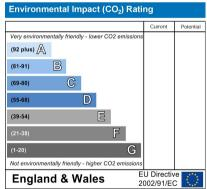












CR Real Estate endeavour to maintain accurate depictions of properties in Virtual Tours, Floor Plans and descriptions, however, these are intended only as a guide and purchasers must satisfy themselves by personal inspection.